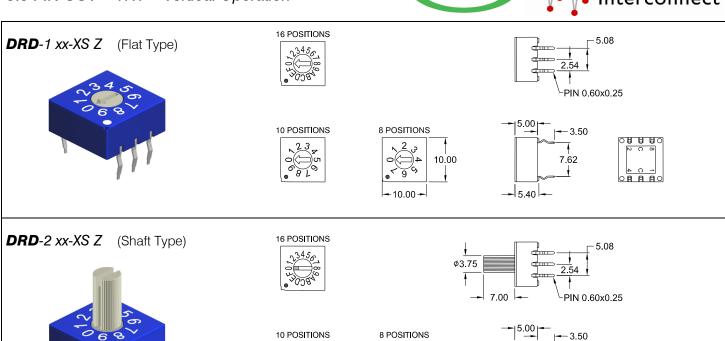
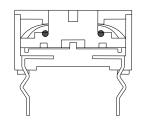
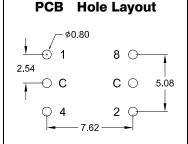
DRD Series 10x10 Size sealed ROTARY TYPE 3:3 PIN-OUT "THT" Vertical Operation





Construction





Code Real Code

5.40

Electrical data

Contact Rating

-switching

-non-switching

Contact Resistance

-initial

-after life test

Insulation Resistance Withstanding Voltage 25 mA. 24 V DC 100 mA, 50 V DC

50 m Ω max. 100 m Ω max.

1000 M Ω min. at 100 V DC

250 V AC for 1 Minute

Pin No.		POSITION														
	0	1	2	3	4	5	6	7	8	9	Α	В	С	D	E	F
1	0		0		0		0		0		0		0		0	
2	0	0			0	0			0	0			0	0		
4	0	0	0	0					0	0	0	0				
8	0	0	0	0	0	0	0	0			•					
Data salam												18/1-	:1.			

O Complementary Code

Rotor color: White Rotor color: Red

Mechanical and Environmental data

Operating Temperature Storage Temperature

10.00

10.00 -

Operating Force

Mechanical Life

Vibration

- 25°C to +70°C -40°C to +85°C

500 gf-cm max. (torque)

2000 steps per position

10 Hz - 50 Hz - 10 Hz for 6 hours

FEATURES

SPECIFICATIONS

- Molded-in terminals and fully sealed construction
- Standard 2.54mm pin to pin, and 7.62mm DIP space
- All plastics are UL 94V-0 grade fire retardant
- Reliable contact and long-term stability

- Binary decimal (8 or 10 positions) and hexadecimal (16 positions), real and complementary codes available
- Gold plated contacts to ensure low contact resistance. Terminals Tin plated.

How to order

